Journal Homepage: https://riviste.unimi.it/index.php/dissertationnursing

(CC) BY-NC-ND

Systematic review & Meta-analysis

# The effect of virtual reality on procedural pain and anticipatory anxiety in children admitted to emergency room: systematic review and meta-analysis

Luca Giuseppe Re<sup>1</sup>, Viviana Fusetti<sup>2</sup>, Silvia Cilluffo<sup>1</sup>, Laura Zoppini<sup>4</sup>

<sup>1</sup> Bachelor School of Nursing, ASST Grande Ospedale Metropolitano Niguarda, Milan, Italy

<sup>2</sup> IRCCS Istituto Nazionale dei Tumori Foundation, Milan, Italy

<sup>3</sup>DAPSS, ASST Grande Ospedale Metropolitano Niguarda

# Findings:

Virtual reality interventions appear to have a positive significant influence on pain and anxiety in children admitted to emergency rooms.

# ABSTRACT

**BACKGROUND:** Virtual reality (VR) is a recent distraction technique used for pain management in pediatric settings. None of the reviews available in the literature addresses the effectiveness of intervention in the emergency room, which is known to be an environment at risk of generating great stress for both children and caregivers.

**OBJECTIVE:** To measure the effect of VR on procedural pain and anticipatory anxiety in children admitted to the emergency room.

**METHODS:** Systematic review with meta-analysis of parallel-group randomized controlled trials (RCTs). Sources of query, consultation, and retrieval were as follows: biomedical databases, online resources, and registries of RCTs. VR was compared with usual care. The primary outcome was procedural pain; the secondary outcome was anticipatory anxiety. The RoB 2 tool was used to assess the risk of bias. The point estimate of intervention effect was measured by standardized mean difference (SMD) while certainty/quality of outcome was presented by the GRADE approach.

**RESULTS:** Six RCTs with 443 subjects and variable risk of bias were included. VR demonstrated a small but statistically significant benefit on both procedural pain (SMD: -0.32, 95% CI: -0.56, -0.09; N=409) and anticipatory anxiety (SMD: -0.26, 95% CI: -0.45, -0.06; N=409).

**CONCLUSION:** Children admitted to the emergency room who underwent the intervention had a small but significant reduction in procedural pain and anticipatory anxiety; however, further studies with a larger sample sizes and better methodological quality are needed to confirm the findings.

KEYWORDS: Virtual Reality, Procedural Pain, Anticipatory Anxiety, Children, Emergency Room

Corresponding author: Luca Re: lucagiuseppe.re@ospedaleniguarda.it ASST GOM Niguarda, Padiglione 6, ala C, Piano 1° Piazza dell'Ospedale Maggiore 3, 20162, Milan, Italy	Submission received: 30/06/2023 End of Peer Review process: 09/11/2023 Accepted: 09/11/2023
DISSERTATION NURSING V.3, N.1 (01/2024) (CC) BY-NC-ND <sup>Th</sup>	is work is licensed under a Creative Commons

Journal Homepage: https://riviste.unimi.it/index.php/dissertationnursing

(CC) BY-NC-ND

**Revisione sistematica & Meta-analisi** 

# L'effetto della realtà virtuale sul dolore procedurale e sull'ansia anticipatoria nei bambini ricoverati al pronto soccorso: revisione sistematica e meta-analisi.

Luca Giuseppe Re<sup>1</sup>, Viviana Fusetti<sup>2</sup>, Silvia Cilluffo<sup>1</sup>, Laura Zoppini<sup>4</sup>

<sup>1</sup> Corso di laurea in Infermieristica, ASST Grande Ospedale Metropolitano Niguarda, Milano

<sup>2</sup> Fondazione IRCCS Istituto Nazionale dei Tumori, Milano

<sup>3</sup> DAPSS ASST Grande Ospedale Metropolitano Niguarda

# Riscontri:

Interventi di realtà virtuale sembrerebbero influire con positiva significatività su dolore e ansia nei bambini ricoverati in pronto soccorso.

# ABSTRACT

**BACKGROUND:** La realtà virtuale (VR) è una recente tecnica di distrazione utilizzata per la gestione del dolore in ambito pediatrico. Nessuna delle revisioni disponibili in letteratura affronta l'efficacia di un intervento simile in pronto soccorso, che notoriamente è un ambiente a rischio di generare grande stress sia per i bambini che per gli operatori.

**OBIETTIVO:** misurare l'effetto della VR sul dolore procedurale e sull'ansia anticipatoria nei bambini ricoverati in pronto soccorso.

**METODI:** revisione sistematica con meta-analisi di studi randomizzati controllati a gruppi paralleli (RCT). Le fonti di interrogazione, consultazione e reperimento sono state le seguenti: banche dati biomediche, risorse online e registri di RCT. La VR è stata confrontata con le cure abituali. L'esito primario era il dolore procedurale, l'esito secondario l'ansia anticipatoria. Lo strumento RoB 2 è stato utilizzato per valutare il rischio di bias. La stima puntuale dell'effetto dell'intervento è stata misurata mediante la differenza media standardizzata (SMD), mentre la certezza/qualità dell'esito è stata presentata mediante l'approccio GRADE.

**RISULTATI:** sono stati inclusi sei RCT con 443 soggetti e rischio di bias variabile. La VR ha dimostrato un beneficio piccolo ma statisticamente significativo sia sul dolore procedurale (SMD: -0,32, 95% CI: -0,56, -0,09; N=409) sia sull'ansia anticipatoria (SMD: -0,26, 95% CI: -0,45, -0,06; N=409).

**CONCLUSIONE:** i bambini ricoverati al pronto soccorso che hanno subito l'intervento hanno avuto una piccola ma significativa riduzione del dolore procedurale e dell'ansia anticipatoria; tuttavia, per confermare i risultati sono necessari ulteriori studi con campioni più ampi e una migliore qualità metodologica.

KEYWORDS: Realtà virtuale, Dolore, Ansia anticipatoria, Bambini, Pronto soccorso

Corresponding author: <i>Luca</i> Re: lucagiuseppe.re@ospedaleniguarda.it ASST GOM Niguarda, Padiglione 6, ala C, Piano 1° Piazza dell'Ospedale Maggiore 3, 20162, Milan, Italy Milano University Press	Submission received: 30/06/2023 End of Peer Review process: 09/11/2023 Accepted: 09/11/2023
DISSERTATION NURSING V 3 N 1 (01/2024) (CC) BY-NC-ND This work is li	censed under a Creative Commons

Journal Homepage: https://riviste.unimi.it/index.php/dissertationnursing

(CC) BY-NC-ND

# BACKGROUND

The recommended approach for the management of procedural pain in pediatric settings should include pharmacological and non-pharmacological both interventions [1-3], with the latter being the starting point [4] because they are relatively risk-free, low-cost and easy to administer and safer and more effective in relieving pain and anxiety [5]. Among the most widely non-pharmacological interventions used are distraction techniques [6]. To more pervasively capture a child's attention and thus achieve maximum effectiveness, distraction should be multisensory, immersive, neurodevelopmentally appropriate, and highly engaging [7,8].

One of the techniques that has become increasingly popular in clinical settings in recent years is virtual reality (VR). It has been defined as a computer technology that creates a simulated world that subjects perceive as comparable in terms of objects or events to the real one [9]. Through VR, attention is diverted away from real-world stimuli and into the virtual world through the multisensory nature of the virtual environment [10]. This is presented in realtime through computer-generated 3D graphics; the individual interacts with virtuality through input devices such as position trackers, mouse or interactive glove, and output devices such as goggles, viewers equipped with motion detectors, sound-producing headphones for reproducing audio stimuli and haptic sensors [11]. Depending on the equipment used, the content and nature of the virtual world, and the level of engagement, VR interventions can be very different [11], although active interaction, navigation, and immersion are recognized as key features [12,13].

Although the mechanism by which VR influences the perception of pain remains unclear, it is believed that this occurs through its ability to attract the child's attention [14]: by focusing at a sensory, cognitive, affective, and behavioral level on the virtual environment with which he or she is interacting, he or she reacts more slowly to pain signals because he or she is overpowered by pleasant stimuli [15]. The effect appears to be positively associated with an increased degree of immersion [16], probably due to an incremental overregulation of non-painful neural signaling [17], which is counterbalanced by a progressive suppression of nociceptive processing [18,19].

The focus on VR as a distraction technique for pain and anxiety control is going hand in hand with the increasing popularity of the intervention in pediatric settings and is also evidenced by the presence of several dedicated systematic reviews in the literature [7,20-26]. However, none of them focus on the effectiveness of intervention in the emergency room, a setting that, for children and caregivers, is a source of great stress due to the hustle and bustle of health workers, loud sounds, bright lights, and long waiting times, and because young patients may be subjected to medical procedures that generate pain, anxiety, and discomfort [6,27].

#### Objective

To measure the effect of VR on procedural pain and anticipatory anxiety in children admitted to the emergency room.

#### METHODS

#### Inclusion criteria

The inclusion criteria were as follows: (1) participants: subjects aged 0-18 years undergoing medical procedures for diagnostic or therapeutic purposes in the emergency room; (2) intervention: VR; (3) control: Standard of care (SoC); (4) outcomes (assessed with any type of instrument): (a) primary outcome – procedural pain reported by the child after the procedure; (b) secondary outcomes – anticipatory anxiety reported by the child after the procedure, child's pain perceived by the caregiver after the procedure, child's anxiety perceived by the caregiver

#### Corresponding author:

*Luca* Re: lucagiuseppe.re@ospedaleniguarda.it ASST GOM Niguarda, Padiglione 6, ala C, Piano 1° Piazza dell'Ospedale Maggiore 3, 20162, Milan, Italy Submission received: 30/06/2023 End of Peer Review process: 09/11/2023 Accepted: 09/11/2023

Dissertation Nursing V.3, N.1 (01/2024)

(CC) BY-NC-ND This work is lic

DOI: 10.54103/dn/20520

DISSERTATION NURSING®

Journal Homepage: https://riviste.unimi.it/index.php/dissertationnursing

(CC) BY-NC-ND

after the procedure; (5) study design: parallel-group randomised controlled clinical trials.

#### Search strategy

The review protocol was registered in PROSPERO (ID: CRD42022312823). The document search was performed on 22 July 2022 and updated on 13 December 2022. The biomedical databases The Cochrane Library, MEDLINE (via PubMed), EMBASE (via Elsevier), CINAHL (via EBSCOhost), PsycINFO (via Ovid), Web of Science (via Clarivate Analytics), Scopus (via Elsevier), ERIC (via Proquest), LILACS (via Virtual Medical Library), CNKI and SciELO were queried. The following keywords with their synonyms were used: "virtual reality," "pain," and "emergency room." The keyword "anxiety" was also not implemented to make the search more sensitive. The search strategy (e.g., MEDLINE) is shown in *Appendix 1*.

The resources ProQuest Dissertations & Theses Global, TRIP Medical Database, the websites Google < Scholar, Grey Guide, Grey Literature Report, Grey Literature in the Health Sciences, and the trial registries ICTRP, ClinicalTrials.gov, EU Clinical Trials Register, and ISRCTN registry were also consulted. A manual search was performed on journals that published eligible studies and those relevant to the topic, such as Virtual Reality, The International Journal of Virtual Reality, International and Journal of Virtual Augmented Reality, International Journal of Virtual Technology, and Multimedia. References of both eligible studies and those of relevant systematic reviews were analyzed. Finally, the corresponding authors of the eligible studies were contacted by e-mail to find out whether they had recently completed or were currently conducting other studies of interest. No language or publication date limits were imposed.

## Study selection and data extraction

The authors (LGR and VF) independently consulted the sources of information, selected records by title and abstract, or analyzed the full document in doubtful cases. Comparison and discussion were the basis for resolving any disagreements. The authors themselves independently and using a standardized template extracted these data from each eligible study: first author, year of publication and country; study design; type of procedure performed; sample characteristics (total and per-group numerosity, mean or median total and per-group age, percentage of males); exclusion criteria; intervention characteristics and VR scenario; control characteristics; outcome of interest and evaluation tools; mean or median duration of the procedure in minutes.

#### Risk of bias

Independently, the authors (LGR, VF, SC) assessed the risk of bias with the Risk of Bias 2 (RoB 2) tool [28]. Any disagreement was resolved through comparison and discussion; if a difference of opinion remained, the diriment opinion of another author (LZ) was sought.

#### Data analysis and synthesis

Estimation of the overall mean effect of the intervention was calculated by creating meta-analyses with a random-effects model and producing forest plots in the presence of at least two studies per outcome. The standardized mean difference (SMD) for continuous measures was operationalized using Cohen's d; as a function of d values of 0.2, 0.5, and 0.8 [29], the effect was assumed to be minor, moderate, or large, respectively. For the calculate the deviation from the point estimate of the effect in each study and from the overall estimate in the aggregated studies, a 95% confidence interval was considered. With Cochran's Q test [30], the presence of heterogeneity among studies was assessed, while its quantification performed with was the

Corresponding author:

Luca Re: lucagiuseppe.re@ospedaleniguarda.it ASST GOM Niguarda, Padiglione 6, ala C, Piano 1° Piazza dell'Ospedale Maggiore 3, 20162, Milan, Italy Submission received: 30/06/2023 End of Peer Review process: 09/11/2023 Accepted: 09/11/2023

(CC) BY-NC-ND This work is lice

Journal Homepage: https://riviste.unimi.it/index.php/dissertationnursing

(CC) BY-NC-ND

implementation of Higgins' I<sup>2</sup> index [31]. A low, moderate, high, or very high level of heterogeneity was assigned to  $I^2$  values  $\leq 30\%$ , 30-60\%, 60-90\%, or > 90%, respectively [32]. Data processing was performed with ProMeta© version 3.0 software.

# Sensitivity analysis

Sensitivity analysis was performed by regenerating the meta-analysis after the exclusion of studies (a) with a high risk of bias and (b) that claimed to have received funding or donations and with at least one author with conflicts of interest.

# Additional analysis

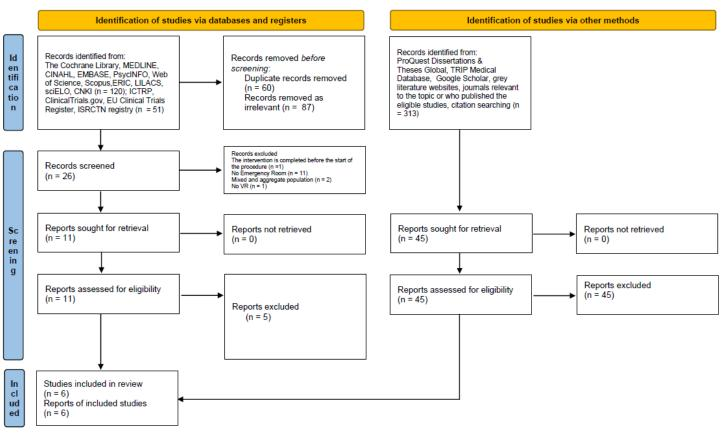
Subgroup analyses were performed to assess the effectiveness of the intervention according to the gender and age of the participants.

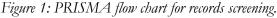
# **Publication bias**

The funnel plot [33] was inspected, and the Trim and Fill [34] method was implemented to assess the risk of bias, provided at least five studies were available. An objective type assessment was also performed through Egger's test [35] and Begg and Mazumdar's test [36]. The study adheres to PRISMA guidelines [37] in terms of conduct and presentation.

# Summary of findings.

The overall assessment of the certainty/quality of evidence was carried out using the GRADE approach [38] by the authors (LGR, VF) independently of each other. Comparison and discussion guided the handling of any disagreements; however, if a difference of opinion persisted, arbitration by another author (LZ) was requested.





Corresponding author: Submission received: 30/06/2023 Luca Re: lucagiuseppe.re@ospedaleniguarda.it End of Peer Review process: 09/11/2023 ASST GOM Niguarda, Padiglione 6, ala C, Piano 1° Accepted: 09/11/2023 Milano University Press Piazza dell'Ospedale Maggiore 3, 20162, Milan, Italy (CC) BY-NC-ND

This work is licensed under a Creative Commons

Journal Homepage: https://riviste.unimi.it/index.php/dissertationnursing

(CC) BY-NC-ND

# RESULTS

#### Selection of studies

As a result of consulting information sources, 484 records were returned; *Figure 1* shows the selection flow of identified records.

No other studies of interest were intercepted through analysis of bibliographies of eligible studies and previous systematic reviews and by consulting the most relevant journals in the field, as well as by contacting the corresponding authors of eligible studies by e-mail. Of the 11 eligible studies, three were excluded because they did not have a measurement of pain after the procedure but only the pre-post difference [39-41], one because the authors implemented a different intervention than the one of interest [42], and another because it was a quasirandomized clinical trial [43]. A total of six studies met all the expected inclusion criteria [44-49].

Study (year)	Design	Country	Procedure	Sample	Exclusion criteria	Intervention (VR	Control	Outcome and evaluation	Average procedure	
<b>u</b> ,		Taiwan	Venous sampling, intravenous cannulation	N=136 mean age: 9.3 years VR group (n=68) Nine years control group (n=68) males 56.6%	Children with developmental delay, epilepsy, or heart disease; undergoing chemotherapy; with vision or hearing impairment; nearsighted with more than eight diopters or farsighted with more than five diopters; who have suffered a head injury in the last month; obese; in need of blood transfusions; who have received two or more injections, who have had the procedure performed once before	scenario) Interactive, immersive VR (roller coaster, space exploration, nature park, travel destinations)	Verbal comfort	tools Pain: WBFPS Fear: CFS	duration VR group: 0.9 minutes Control group: 1 minute	
Dumoulin (2019)	RCT	Canada	Venous sampling, intravenous cannulation,	N=59 mean age: 13.9 years VR group (n=20) 12.7 years minimal distraction group (n=24) 13.8 years control group (n=15); males 64.4%	Children with cognitive impairment, who suffer from epilepsy or migraine, who have vomiting at the time of the procedure	Immersive interactive VR (exploring an apartment by hitting flies flying around)	Minimal distraction: portable DVD player (Looney Tunes, Animal Planet's Funniest Animals) Control: CLS prompting the child to choose between a conversation on a topic of choice, books with puzzles, ball of 20 quiz questions	Pain: VAS Fear: VAS	Not declared	
Goldman (2021a)	RCT	Canada	Venous sampling, intravenous cannulation	N=66 median age; 8.9 years VR group (n=35) 9.6 years control group (n=31) males 54.5%	Children in poor clinical condition or such that they are excluded from being able to describe pain or anxiety, with facial trauma at the point where the garrisons are to be placed	Interactive, immersive VR (Roller Coaster)	Distraction techniques of your choice (e.g., books, DVD movies, TV, iPad, bubbles) + CLS	Pain: FPS-R Anxiety: VSA	VR group: 5 minutes Control group 7 minutes	
Goldman (2021b)	RCT	Canada	Wound care	N=62 median age: 9.8 years VR Group (n=32) 10.4 years control group (n=30) males 62.9%	Children with wounds or injuries to the face in the area to be covered with the principals	Interactive, immersive VR (Roller Coaster)	Distraction techniques of your choice (e.g., books, DVD movies, TV, iPad, bubbles) + CLS	Pain: FPS-R Anxiety: VSA	VR group: 15 minutes. Control group: 27.4 minutes	
Litwin (2021)	RCT	Canada	Venous sampling, intravenous cannulation	N=58 mean age: 12.5 years VR Group (n=31) 12.48 years control group (n=27) males 56.9%	Children with visual, hearing, or cognitive impairment, psychiatric conditions, infections, or injuries to the skin, face, ears, upper limbs	Interactive, immersive VR (kindVR Aqua)	Tablet with marine setting video + soundproof headphones + CLS	Pain: NRS Anxiety: CFS	VR group: 4 minutes Control group: 4.1 minutes	
Osmanlliu (2021)	RCT	Canada	Venous sampling, intravenous cannulation	N=62 mean age: 11.1 years VR Group (n=31) 12.3 years control group (n=31); males 38.7%	Unstable child or urgent procedure; significant cognitive impairment; diagnosis of epilepsy or seizures; caregiver unavailable	Interactive, immersive VR (Dreamland) + caregiver comfort	Distraction techniques provided by caregiver or CLS + caregiver comfort	Pain: NRS Anxiety: CFS	Not declared	

CFS=Children's Fear Scale; CLS=Child Life Specialist; FPS-R=Faces Pain Scale-Revised; NRS=Numerical Rating Scale; RCT=Randomized Controlled Trial; VAS=Visual Analogue Scale; VR=Virtual Reality; VSA=Venham Situational Anxiety; WBFPS=Wong Baker Faces Pain Scale.

Table 1: main characteristics of included studies.

Corresponding author: <i>Luca</i> Re: lucagiuseppe.re@ospedaleniguarda.it ASST GOM Niguarda, Padiglione 6, ala C, Piano 1° Piazza dell'Ospedale Maggiore 3, 20162, Milan, Italy Milano University Pres	Submission received: 30/06/2023 End of Peer Review process: 09/11/2023 Accepted: 09/11/2023
DISSERTATION NURSING V.3, N.1 (01/2024)	s work is licensed under a Creative Commons

**IOURNAL HOMEPAGE**: HTTPS://RIVISTE.UNIMI.IT/INDEX.PHP/DISSERTATIONNURSING

(CC) BY-NC-ND

DOI: 10.54103/dn/20520

# The main characteristics of the included studies

The studies were published between 2019 and 2021, conducted in Canada [45-49] and Taiwan [44], and all in the emergency room of a tertiary care hospital (Table I). Three studies [45,48,49] received some form of funding or donation, and at least one of their authors declared conflicts of interest. A total of 443 children (55.8% male) with a mean age range of 8.9-13.9 years were included. The sample size ranged from 58 [48] to 136 [44] individuals. With the exception of one study, in which the medical procedure consisted of wound care [47], in the others the procedures were venous sampling or intravenous cannulation. Exclusion criteria included children with cognitive impairment, epilepsy, limited communication skills, impaired vision, and hearing, or injuries/infections to the upper limbs, face, ears, and head; clinically critical or hemodynamically unstable children were also excluded. When reported, topical anesthetic administration involved up to 96.8% of children [47]. VR scenarios were heterogeneous, although the most common was Roller Coaster [44,46,47]. In one study, the intervention was combined with caregiver comfort [49]. The control group received Standard of care (SoC), which could range from verbal comfort [44] to the use of a tablet with soundproof headphones and support from a Child Life Specialist (CLS) [48]. One study [45] planned two control groups, one with minimal

distraction (portable DVD player; n = 24) and one with SoC (distraction techniques agreed upon with the CLS; n = 15). All studies assessed pain and anxiety (or fear) reported by the child; one study measured the child's pain as perceived by the caregiver [44], one measured the child's distress [48], and another measured the child's distress as perceived by the caregiver [49]. The instruments used to measure pain included the FPS-R (Faces Pain Scale-Revised) [50], the NRS (Numerical Ratings Scale), the VAS (Visual Analogue Scale), and the WBFPS (Wong-Baker Faces Pain Scale) [51]. Anxiety (or fear) was assessed with the Children Fear Scale (CFS) [52], the VAS, and the Venham Situational Anxiety (VSA) scale [53]. The average duration range of the procedure in the intervention group was 0.9-15 minutes, and in the control group, 1-27.4 minutes. The studies also assessed other outcomes, such as the number of attempts required for successful venous sampling or intravenous cannulation, the level of satisfaction with the intervention of children and caregivers, the degree of acceptability of physicians and other caregivers, and possible side effects.

# **Risk of bias**

Figure 2 and Figure 3 show the risk of bias assessment of the included studies. Overall, the risk of bias is high for four studies [44,45,48,49] and of some concern for two [46,47].

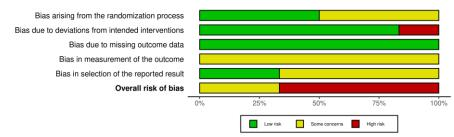


Figure 2: RoB2 summary

Corresponding author: Luca Re: lucagiuseppe.re@ospedaleniguarda.it ASST GOM Niguarda, Padiglione 6, ala C, Piano 1° Milano University Press Piazza dell'Ospedale Maggiore 3, 20162, Milan, Italy

Submission received: 30/06/2023 End of Peer Review process: 09/11/2023 Accepted: 09/11/2023

DISSERTATION NURSING V.3, N.1 (01/2024)

This work is licensed under a Creative Commons (CC) BY-NC-ND

Journal Homepage: https://riviste.unimi.it/index.php/dissertationnursing

(CC) BY-NC-ND

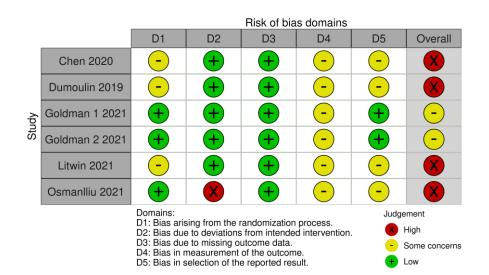


Figure 3 – RoB 2 traffic light

#### Data analysis

Two studies [46,49] illustrated the results using medians and interquartile ranges or ranges; a conversion technique was implemented to obtain mean and standard deviation [54,55].

#### Pain – virtual reality vs. Standard of care

The effect of VR vs. SoC for procedural pain in

children undergoing medical procedures in the emergency room were evaluated in 409 participants. The aggregate SMD is -0.32 (95% CI: -0.56, -0.09) in favor of the intervention; the result is statistically significant (Table 2 & Figure 4). The Q-test shows non-significant (p = 0.247) and low grade of heterogeneity ( $I^2 = 24.88\%$ ).

Study	Virt	ual Rea	ality	Standard of care			Weight	Std. Mean Difference IV,	
orady	Mean	SD	Total	Mean	SD	Total	weight	Random, 95% CI	
Chen (2020)	3.35	2.38	68	4.35	2.95	68	27.62%	-0.37 [-0.71, -0.03]	
Dumoulin (2019)	21.75	20.92	20	25.33	25.25	15	10.17%	-0.16 [-0.83, 0.51]	
Goldman (2021a)	2	3.09	35	4	3.11	31	16.53%	-0.65 [-1.14, -0.15]	
Goldman (2021b)	1.84	1.94	32	1,47	2.03	30	16.36%	0.19 [-0.31, 0.69]	
Litwin (2021)	2.6	2.1	24	3.8	2.1	24	13.04%	-0.57 [-1.15, 0.01]	
Osmanlliu (2021)	3.36	3.89	31	3	3.11	31	16.27%	-0.33 [-0.83, 0.17]	
Total (95% CI)			210			199	100.00%	-0.32 [-0.56, -0.09]	
Heterogeneity statistics: $Q = 6.66 (p = 0.247)$ ; $I^2 = 24.88$ ; $T^2 = 0.02$ ; $T = 0.14$									

Table 2: children's Pain in Emergency Room: virtual reality vs. Standard of care

Milano University Press

Corresponding author:

*Luca* Re: lucagiuseppe.re@ospedaleniguarda.it ASST GOM Niguarda, Padiglione 6, ala C, Piano 1°

Piazza dell'Ospedale Maggiore 3, 20162, Milan, Italy

Submission received: 30/06/2023 End of Peer Review process: 09/11/2023 Accepted: 09/11/2023

Dissertation Nursing V.3, N.1 (01/2024)

(cc) BY-NC-ND This work is licensed under a Creative Commons

Journal Homepage: https://riviste.unimi.it/index.php/dissertationnursing

(CC) BY-NC-ND

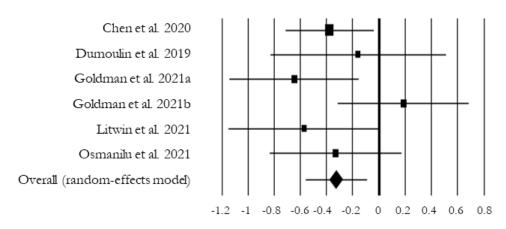
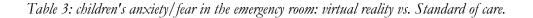


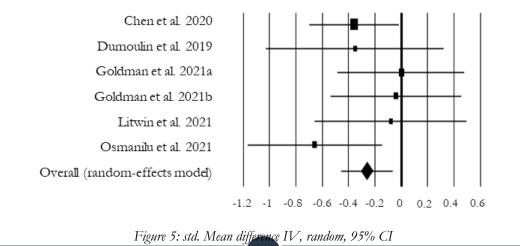
Figure 4: Std. Mean Difference IV, Random, 95% CI

Anxiety/fear – virtual reality vs. Standard of care The effect of VR vs. SoC on the anxiety/fear of children undergoing medical procedures in the emergency room was evaluated in 409 participants. The aggregate SMD is -0.26 (95% CI: --0.45, -0.06) in favor of the intervention; the result is statistically significant (Table 3 & Figure 5). The Q-test shows no heterogeneity (p = 0.430), and the Higgins index is zero.

S 4 4	Virtual Reality			St	andard of ca	re		Std. Mean Difference IV,	
Study	Mean	SD	Total	Mean	SD	Total	Weight	Random, 95% CI	
Chen 2020	3.35	2.38	68	4.35	2.95	68	33.46%	-0.35 [-0.69 -0.02]	
Dumoulin 2019	21.75	20.92	20	25.33	25.25	15	8.44%	-0.35 [-1.02, 0.33]	
Goldman 2021a	2	3.09	35	4	3.11	31	16.43%	0.00 [-0.48, 0.48]	
Goldman 2021b	1.84	1.94	32	1,47	2.03	30	15.47%	-0.04 [-0.54, 0.46]	
Litwin 2021	2.6	2.1	24	3.8	2.1	24	11.49%	-0.08 [-0.66, 0.50]	
Osmanlliu 2021	3.36	3.89	31	3	3.11	31	14.71%	-0.65 [-1.16, -0.14]	
Total (95% CI)			210			199	100.00%	-0.26 [-0.45, -0.06]	

Heterogeneity statistics:  $Q = 4.89 (p = 0.430); I^2 = 0.00; T^2 = 0.00; T = 0.00$ 





 Corresponding author:
 Image: Submission received: 30/06/2023

 Luca Re: lucagiuseppe.re@ospedaleniguarda.it
 Submission received: 30/06/2023

 ASST GOM Niguarda, Padiglione 6, ala C, Piano 1°
 Image: Submission received: 30/06/2023

 Piazza dell'Ospedale Maggiore 3, 20162, Milan, Italy
 Milano University Press

 DISSERTATION NURSING V.3, N.1 (01/2024)
 Image: Submission received: 30/06/2023

Journal Homepage: https://riviste.unimi.it/index.php/dissertationnursing

(CC) BY-NC-ND

DOI: 10.54103/dn/20520

# Child pain as perceived by caregiver – virtual reality vs. Standard of care

Only one study [44] evaluated the effect of VR versus SoC on child pain as perceived by the caregiver, so no meta-analysis was performed.

# Child's anxiety/fear as perceived by caregiver – virtual reality vs. Standard of care

No studies evaluated the effect of VR versus SoC on anxiety or fear of the child as perceived by the caregiver.

# Other outcomes

The studies that measured the average duration of the procedure and/or the number of attempts required for successful venous sampling or intravenous cannulation always recorded lower values in the VR group; furthermore, the level of satisfaction with the intervention of children and caregivers and the degree of acceptability of doctors and other caregivers was more than satisfactory. The side effects observed were mild and occasional (eye fatigue, nausea, dizziness, headache).

# Sensitivity analysis

To assess the robustness of the overall effect of the intervention on pain, the meta-analysis was regenerated after the removal of studies (a) at high risk of bias [44,45,48,49]; (b) that received funding or donations and with one or more authors declaring conflicts of interest [45,48,49]. The aggregate SMD after the removal of studies with a high risk of bias is -0.23 (95% CI: -1.05, 0.59; N = 128) in favor of intervention; the result is not statistically significant. The Q-test shows a significant (p = 0.020) and high degree of heterogeneity ( $I^2 = 81.38\%$ ). After removing studies with conflicts of interest and funding or donations, the aggregate SMD was -0.29 (95% CI: -0.72, 0.14; N = 264) in favor of the intervention; the result is not statistically significant. The Q-test shows heterogeneity at the limit of significance (p = 0.058) and to a moderate degree ( $I^2 = 64.84\%$ ).

# Additional analysis

Gender

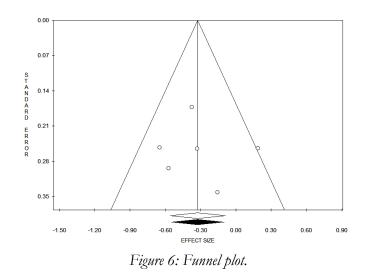
No studies have evaluated the effect of the intervention according to the gender of the participants.

Age

No studies assessed the effect of the intervention as a function of the age of the participants.

# Publication bias

Publication bias is possible but unlikely (Figure 6). This consideration is the result of what was obtained from implementing the Trim and Fill method: since no study was trimmed, the two effect sizes, the estimated (in black) and the observed (in white) coincide. Statistical significance was not reached by either Egger's test (p = 0.837) or Begg and Mazumdar's test (p = 0.573).



# Summary of findings

The GRADE evaluation produced a low certainty/quality of evidence for the effect of VR on pain and anxiety/fear in children (Table 4).

Corresponding author:

*Luca* Re: lucagiuseppe.re@ospedaleniguarda.it ASST GOM Niguarda, Padiglione 6, ala C, Piano 1° Piazza dell'Ospedale Maggiore 3, 20162, Milan, Italy Submission received: 30/06/2023 End of Peer Review process: 09/11/2023 Accepted: 09/11/2023

Dissertation Nursing V.3, N.1 (01/2024)

This work is licensed under a Creative Commons

Journal Homepage: https://riviste.unimi.it/index.php/dissertationnursing

(CC) BY-NC-ND

Summary of findings. Virtual reality for procedural pain and anticipatory anxiety in children in Emergency Room.

Patient or populat	tion: children (0	to 18) undergoing medical procedures				
Setting: Emergend		, , , , , , , , , , , , , , , , , , , ,				
Intervention: virtu	ial reality					
Comparison: Stan	dard of care					
Outcome	(95% CI)	bsolute effects*	N° of sessions	Certainty/quality of the evidence	Comments**	
	Risk with Standard of care	Risk with virtual reality	(studies)	(GRADE)		
Children procedural pain	-	The mean procedural pain (SMD) level with virtual reality was 0.32 standard deviation lower (0.56 to 0.09 lower).	409 (6 RCTs)	$\begin{array}{c} \bigoplus \bigoplus \bigoplus \bigoplus \\ \text{Low}^{a,b} \end{array}$	This result equates to a small difference in favor of virtual reality.	
Children's anticipatory anxiety or fear	-	The mean level of anticipatory anxiety (SMD) with virtual reality was 0.26 standard deviation lower (0.45 to 0.06 lower).	409 (6 RCTs)	$ \begin{array}{c} \bigoplus \bigoplus \bigotimes \bigotimes \\ \text{Low}^{a,b} \end{array} $	This result equates to a small difference in favor of virtual reality.	

\*\*0.2 represents a small difference, 0.5 is a moderate difference, and 0.8 is a large difference.

CI: confidence interval; SMD: standardized mean difference; RCTs: randomized controlled trials

GRADE Working Group grades of evidence

High certainty: We are very confident that the true effect lies close to that of the estimate of the effect

Moderate certainty: We are moderately confident in the effect estimate. The true effect is likely to be close to the estimate of the effect, but there is a possibility that it is substantially different

Low certainty: Our confidence in the effect estimate is limited. The true effect may be substantially different from the estimate of the effect

Very low certainty: We have very little confidence in the effect estimate. The true effect is likely to be substantially different from the estimate of the effect

<sup>a</sup> Downgraded once for serious study limitations: trials had some concerns/high risk of bias.

<sup>b</sup> Downgraded once for imprecision due to analysis based on < 200 participants per group.

Table 4: summary of findings

#### DISCUSSION

The objective of this systematic review with metaanalysis was to measure the effect of virtual reality versus Standard of care on procedural pain and anticipatory anxiety in children admitted to the emergency room. The results show that the intervention results in the improvement of both outcomes; although the overall effect size is statistically significant, it is small. The level of certainty/quality of evidence is low, so the actual effect could be substantially different from that estimated. Sensitivity analysis showed that although the small benefit of the intervention is not disproved, the effect size is no longer statistically significant. The risk of publication bias appears unlikely.

# Implications for practice

Despite the good results obtained from the intervention on procedural pain and anticipatory anxiety (or fear) in children, it is important to emphasize that: (a) all included studies were carried out in an emergency room of a hospital providing tertiary care and thus providing highly skilled clinical care services; (b) except for one case [47], for all other studies the medical procedures implemented were venous sampling or intravenous cannulation. What was obtained cannot, therefore, be generalised to healthcare facilities providing primary or secondary care or to procedures other than those in the studies. It was not possible to perform subgroup analyses by gender or age, variables that could play a role in the effect of the intervention, along with other child

characteristics such as temperament, neurocognitive

Corresponding author:

Luca Re: lucagiuseppe.re@ospedaleniguarda.it ASST GOM Niguarda, Padiglione 6, ala C, Piano 1° Piazza dell'Ospedale Maggiore 3, 20162, Milan, Italy Submission received: 30/06/2023 End of Peer Review process: 09/11/2023 Accepted: 09/11/2023

Dissertation Nursing V.3, N.1 (01/2024)

(CC) BY-NC-ND This work is licen

DOI: 10.54103/dn/20520

DISSERTATION NURSING®

Journal Homepage: https://riviste.unimi.it/index.php/dissertationnursing

(CC) BY-NC-ND

development, previous experiences, coping style, attitudes, and empathy of health care providers [25,56,57].

considered a homogenous Although VR is intervention, due to the lack of shared standards, both the duration of use and the hardware and software used were different, which may have influenced the level of immersion and, thus, effectiveness. The hardware should be customizable according to the age and anthropometric characteristics of the child: the few dropouts recorded by the included studies occurred mainly because, in younger children, the headset did not fit properly or the visor tended to slip off the head or because the interpupillary distance was inadequate, with negative repercussions on the level of immersion and 3D viewing. To date, there is a lack of evidence in favor of the superiority of one VR environment over another [58], although a practical and usable scenario should be attentiongrabbing, highly immersive, simple for younger children, and fun for older ones, ethically and culturally sensitive, and appropriate for use in an emergency room [45].

The SoC was also very heterogeneous: it could consist of verbal comfort from caregivers and/or health workers or include alternative distraction techniques and/or the support of the Child Life Specialist (CLS), a professional with a degree in the area of psychology or educational sciences and specialized in the use of effective strategies for controlling children's pain and anxiety. A variable but generally high proportion of participants used a topical analgesic and/or anesthetic prior to the procedure, and in none of the included studies were the times of administration and doses delivered specified. In this sense, both the presence of CLS and the widespread use of topical analgesics or anesthetics may have acted as effect modifiers, making it problematic to discriminate the net benefit of the procedure.

Pain assessment was carried out, consistent with the child's neurocognitive development and age, with

hetero-directed or self-directed scales. However, the former may lack practicality and accuracy as they involve observing the facial expressions of a child wearing the VR visor with much of the face covered [59]. Anxiety was measured with instruments that were not always adequate [60-62]; this may have hindered its proper assessment [5]. Furthermore, in the included studies, anxiety and fear have been treated as synonyms; although in clinical practice, the difference is not always relevant, they are theoretical constructs with profoundly different meanings that should be differentiated more rigorously [25].

# Implications for research

Many of the included studies were probably underpowered to detect statistically significant differences; it would therefore be necessary for future studies to be not only of higher methodological quality and low risk of bias but also multicentre and with an adequate sample size for the benefit of greater statistical power and the feasibility of subgroup analysis by gender and age. To test variations on pain and anxiety, several VR scenarios of different durations should be tested, and different types of hardware platforms should be compared [58].

The feasibility of a concrete implementation of the intervention in clinical practice in terms of economic resources should be considered; specifically, the costs for the purchase of VR devices, replacement in case of damage or upgrade, and periodic disinfection of the hardware should be evaluated. Smartphone-based devices are systems with orientation functionality that are generally portable and self-contained and require very little space and set-up time to use, are lightweight, inexpensive, easy to clean, and can have disposable components; systems with orientation and tracking functionality include trackers and sensors and increase the level of interaction but are more expensive and although to some extent still portable, they are heavier, require more time for set-up and

#### Corresponding author:

*Luca* Re: lucagiuseppe.re@ospedaleniguarda.it ASST GOM Niguarda, Padiglione 6, ala C, Piano 1° Piazza dell'Ospedale Maggiore 3, 20162, Milan, Italy Submission received: 30/06/2023 End of Peer Review process: 09/11/2023 Accepted: 09/11/2023

Dissertation Nursing V.3, N.1 (01/2024)

(cc) BY-NC-ND This work is licensed under a



JOURNAL HOMEPAGE: https://riviste.unimi.it/index.php/dissertationnursing

(CC) BY-NC-ND

cleaning at the end of use and require sufficient space for children to move around safely [63].

Since CLSs are often tasked with setting up the VR device and supporting the child during its use in the included studies, their perspectives should be considered and included in future research. In order to better clarify the effect size of VR, it would be desirable for future studies to ensure greater homogeneity of the SoC and to specify the timing, doses, and ways of administration of topical analgesics/anesthetics. Finally, little attention was paid to the rare and mild side effects recorded during VR use. The observed symptoms, which include eye fatigue, headache, dizziness, and nausea, are cumulatively related to cybersickness [64]. To explain cybersickness, the currently most accepted theory is that of sensory conflict [65,66]. It traces the cause to a lack of synchronization between the ocular and vestibular systems: this occurs when the senses do not receive the expected sensory feedback in the presence of a real rather than virtual scenario. This determines the fact that children with vestibular abnormalities, seizure disorders, migraines, or headaches may be more at risk for cyber sickness, and therefore, for these individuals, the use of virtual reality is contraindicated [67].

#### Comparison with other reviews

The comparison with previous systematic reviews was limited to those that focused on the effect of VR for procedural pain from venous sampling or intravenous cannulation [25,26] or that performed a subgroup analysis by type of medical procedure [7,20,22]. These reviews also found a positive and statistically significant effect of the intervention over SoC on pain; a benefit was also found on anticipatory anxiety or fear, but statistical significance was not always reached [7]. In the present review, the effect of VR on the child's anticipatory anxiety or fear appears negligible compared to previous reviews. This could be due to two factors acting in synergy: the small sample size of the studies (higher risk of false negatives) and the already low levels of anticipatory anxiety or fear recorded in some studies before the implementation of VR, both in the intervention and control group.

#### Limits

The main limitations, which affect the internal and external validity of the results, include (a) the small number and sub-optimal methodological quality of the included studies; (b) the low overall number of participants (N = 433, of which n = 409 were available for the VR vs SoC comparison), resulting in low statistical power; (c) the impossibility, due to the nature of the intervention, of conducting the studies blinded; (d) the limited nature of the medical procedures examined; (e) the setting where the trial was conducted, for all studies an emergency room of a tertiary care hospital.

# CONCLUSIONS

In children admitted to the emergency room, the effect of VR compared with SoC on the reduction of procedural pain and anticipatory anxiety is statistically significant but small; the level of certainty/quality of evidence is low.

Until further research provides more data to confirm the findings, they should be viewed with great caution; at present, they may provide an indication of the effect of the intervention for some medical procedures performed in tertiary care hospitals.

# REFERENCES

- 1. Birnie KA, Chambers CT. Fernandez CV, Forgeron PA, Latimer MA, McGrath PJ, Cummings EA, Finley GA. (2014). Hospitalized children continue to report undertreated and preventable pain. Pain Res Manag 2014;19(4): 198-204. doi: 10.1155/2014/614784.
- 2. Friedrichsdorf SJ, Eull D, Weidner CA. A Children's comfort promise: how can we do

Corresponding author:

*Luca* Re: lucagiuseppe.re@ospedaleniguarda.it ASST GOM Niguarda, Padiglione 6, ala C, Piano 1° Piazza dell'Ospedale Maggiore 3, 20162, Milan, Italy Submission received: 30/06/2023 End of Peer Review process: 09/11/2023 Accepted: 09/11/2023

(CC) BY-NC-ND This work is lic

13

Dissertation Nursing V.3, N.1 (01/2024)

Journal Homepage: https://riviste.unimi.it/index.php/dissertationnursing

(CC) BY-NC-ND

everything possible to prevent and treat pain in children using quality improvement strategies. Pediatr Pain Letter 2016;18(3):26-30. http://ppl.childpain.org/issues/v18n3\_2016/v1 8n3\_friedrichsdorf.pdf

- Olsen K, Weinberg E. Pain-less practice: techniques to reduce procedural pain and anxiety in pediatric acute care. Clin Ped Emerg Med 2017;18(1):32-41. doi: 10.1016/j.cpem.2017.01.007.
- 4. Cooke MW. UK Ambulance Service Clinical Practice Guidelines (2006). 2021. http://www.ambo.com.au/download/uk\_guideli nes\_2006.pdf
- Birnie KA, Noel M, Chambers CT, Uman LS, Parker JA. Psychological interventions for needle-related procedural pain and distress in children and adolescents. Cochrane Database of Systematic Reviews 2018; 10(10):CD005179. doi: 10.1002/14651858.CD005179.pub4.
- Ali S, McGrath T, Drendel AL. (2016). An evidence-based approach to minimizing acute procedural pain in the emergency department and beyond. Ped Emerg Care 2016;32(1):36-42. doi: 10.1097/PEC.00000000000669.
- Czech O, Wrzeciono A, Rutkowska A, Guzik A, Kiper P, Rutkowski S. (2021). Virtual reality interventions for needle-related procedural pain, fear and anxiety—A systematic review and metaanalysis. J Clin Med 2021;10(15): 3248. doi: 10.3390/jcm10153248.
- Vessey JA, Carlson KL, McGill J. (1994). Use of distraction with children during an acute pain experience. Nurs Res 1994;43(6):369-72. PMID: 7971302.
- 9. Hoffman HG. Virtual-reality therapy. Sci Am 2004a;291(2):58-65. doi: 10.1038/scientificamerican0804-58.

- Gold JI, Kim SH, Kant AJ, Joseph MH, Rizzo AS. (2006). Effectiveness of virtual reality for pediatric pain distraction during iv placement. CyberPsychol Behav 2006;9(2):207-12. doi: 10.1089/cpb.2006.9.207
- Lambert V, Boylan P, Boran L, Hicks P, Kirubakaran R, Devane D, Matthews A. (2020).
   Virtual reality distraction for acute pain in children. Cochrane Database Syst Rev 2020; 10(10): CD010686. Doi: 10.1002/14651858.CD010686.pub2.
- 12. Carrougher GJ, Hoffman HG, Nakamura D, Lezotte D, Soltani M, Leahy L, Engrav LH, Patterson DR. The effect of virtual reality on pain and range of motion in adults with burn injuries. J Burn Care Res 2009;30(5):785-91. doi: 10.1097/BCR.0b013e3181b485d3.
- Markus LA, Willems KE, Maruna CC, Schmitz CL, Pellino TA, Wish JR, Faucher LD, Schurr MJ. Virtual reality: feasibility of implementation in a regional burn center. Burns 2009;35(7):967-9. doi: 10.1016/j.burns.2009.01.013.
- Spiegel BM. Virtual medicine: how virtual reality is easing pain, calming nerves and improving health. Med J Aust 2018;209(6):245-7. doi: 10.5694/mja17.00540.
- Hoffman HG, Chambers GT, Meyer WJ, Arceneaux LL, Russell WJ, Seibel EJ, Richards TL, Sharar SR, Patterson DR. Virtual reality as an adjunctive non-pharmacologic analgesic for acute burn pain during medical procedures. Ann Behav Med 2011;41(2):183-91. doi: 10.1007/s12160-010-9248-7.
- Hoffman HG, Richards TL, Coda B, Bills AR, Blough D, Richards AL, Sharar SR. Modulation of thermal pain-related brain activity with virtual reality: evidence from fMRI. Neuroreport, 2004b;15(8):1245-8. doi: 10.1097/01.wnr.0000127826.73576.91.

#### **Corresponding author:** *Luca* Re: lucagiuseppe.re@ospedaleniguarda.it

ASST GOM Niguarda, Padiglione 6, ala C, Piano 1° Piazza dell'Ospedale Maggiore 3, 20162, Milan, Italy Submission received: 30/06/2023 End of Peer Review process: 09/11/2023 Accepted: 09/11/2023

Dissertation Nursing V.3, N.1 (01/2024)

(CC) BY-NC-ND This work is licensed under a Creativ



Journal Homepage: https://riviste.unimi.it/index.php/dissertationnursing

(CC) BY-NC-ND

- 17. Sharar SR, Carrougher GJ, Nakamura D, Hoffman HG, Blough DK, Patterson DR. Factors influencing the efficacy of virtual reality distraction analgesia during postburn physical therapy: preliminary results from 3 ongoing studies. Arch Phys Med Rehabil 2007;88(12):S43-9. doi: 10.1016/j.apmr.2007.09.004.
- Hoffman HG, Richards TL, Van Oostrom T, Coda BA, Jensen MP, Blough DK, Sharar SR. (2007). The analgesic effects of opioids and immersive virtual reality distraction: evidence from subjective and functional brain imaging assessments. Anesth Analg 2007;105(6):1776-83. doi: 10.1213/01.ane.0000270205.45146.db.
- Rutter CE, Dahlquist LM, Weiss KE. Sustained efficacy of virtual reality distraction. J Pain 2009;10(4):391-7. doi: 10.1016/j.jpain.2008.09.016.
- 20. Eijlers R, Utens EM, Staals LM, de Nijs PF, Berghmans JM, Wijnen RM, Hillegers MHJ, Dierckx B, Legerstee JS. Systematic review and meta-analysis of virtual reality in pediatrics: effects on pain and anxiety. Anesth Analg 2019;129(5):1344. doi: 10.1213/ANE.000000000004165.
- Shulhan-Kilroy 21. Gates M, Hartling, L, J, MacGregor Τ, Guitard S, Wingert А, Featherstone R, Vandermeer B, Poonai N, Kircher J, Perry S, Graham T, Scott SD, Ali S. (2020). Digital Technology Distraction for Acute Pain in Children: A Meta-analysis. Pediatrics 2020;145(2):e20191139. doi: 10.1542/peds.2019-1139.
- Huang Q, Lin J, Han R, Peng C, Huang A. Using virtual reality exposure therapy in pain management: A systematic review and metaanalysis of randomized controlled trials. Value Health 2021;25(2):288-301. doi: 10.1016/j.jval.2021.04.1285
- 23. Iannicelli AM, Vito D, Dodaro CA, De Matteo P, Nocerino R, Sepe R, Raia V. (2019). Does

Luca Re: lucagiuseppe.re@ospedaleniguarda.it

ASST GOM Niguarda, Padiglione 6, ala C, Piano 1°

Piazza dell'Ospedale Maggiore 3, 20162, Milan, Italy

Corresponding author:

virtual reality reduce pain in pediatric patients? A systematic review. Ital J Pediatr 2019;45(1):1-6. doi: 10.1186/s13052-019-0757-0.

- Li T, Fu Y, Yang Y, Zhou YE. Control effect of virtual reality technology on procedural pain in children's wound: A meta-analysis. Medicine 2022:101(40):e30961. doi: 10.1097/MD.00000000030961.
- 25. Lluesma-Vidal M, González RC, García-Garcés L, Sánchez-López MI, Peyro L, Ruiz-Zaldibar C. Effect of Virtual Reality on Pediatric Pain and Fear During Procedures Involving Needles: Systematic Review and Meta-analysis. JMIR Serious Games 2022;10(3):e35008. doi: 10.2196/35008.
- 26. Saliba T, Schmartz D, Fils JF, Van Der Linden P. The use of virtual reality in children undergoing vascular access procedures: a systematic review and meta-analysis. J Clin Monit Comput 2022;36(4):1003-12. doi: 10.1007/s10877-021-00725-w.
- 27. Pancekauskaitė G, Jankauskaitė L. Paediatric pain medicine: pain differences, recognition and coping acute procedural pain in paediatric emergency room. Medicina 2018 54(6):94. doi: 10.3390/medicina54060094.
- 28. Sterne JAC, Savović J, Page MJ, Elbers RG, Blencowe NS, Boutron I, Cates CJ, Cheng H-Y, Corbett MS, Eldridge SM, Emberson JR, Hernán MA, Hopewell S, Hróbjartsson A, Junqueira DR, Peter Jüni P, Kirkham JJ, Lasserson T, Li T, McAleenan A, Reeves BC, Shepperd S, Shrier I, Stewart LA, Tilling K, White IR, Whiting PF, Higgins JPT RoB 2: a revised tool for assessing risk of bias in randomised trials BMJ 2019;366. doi: https://doi.org/10.1136/bmj.14898.
- 29. Cohen J. Statistical power analysis for the behavioral sciences, 2nd edn. Lawrence Erlbaum Associates, Hillsdale1998.

Submission received: 30/06/2023 End of Peer Review process: 09/11/2023 Accepted: 09/11/2023

(cc) BY-NC-ND This work is licensed under a Creative Commons



- Cochran WG. (1950). The comparison of percentages in matched samples. Biometrika 1950;37(3/4):256-66. PMID: 14801052.
- 31. Higgins JP, Thompson SG, Deeks, JJ, Altman DG. Measuring inconsistency in meta-analyses. BMJ 2003;327(7414):557-60. doi: 10.1136/bmj.327.7414.557.
- 32. Calderón MA, Boyle RJ, Penagos M, Sheikh A (2011) Immunotherapy: the meta-analyses. What have we learned? Immunol Allergy Clin North Am 2011;31(2):159-73. doi: 10. 1016/j. iac.2011.02.002.
- Sterne JA, Egger M. Funnel plots for detecting bias in meta-analysis: guidelines on choice of axis. J Clin Epidemiol 2001;54(10):1046-55. doi: 10.1016/s0895-4356(01)00377-8.
- 34. Duval S, Tweedie R. Trim and fill: a simple funnel-plot-based method of testing and adjusting for publication bias in meta-analysis. Biometrics 2000;56(2):455-63. doi: 10.1111/j.0006-341x.2000.00455.x.
- 35. Egger M, Smith GD, Schneider M, Minder C. Bias in meta-analysis detected by a simple, graphical test. BMJ 1997;315(7109):629-34. doi: 10.1136/bmj.315.7109.629.
- Begg CB, Mazumdar M. Operating characteristics of a rank correlation test for publication bias. Biometrics 1994;50(4):1088-101. PMID: 7786990.
- 37. Page MJ, McKenzie JE, Bossuyt PM, Boutron I, Hoffmann TC, Mulrow CD, Shamseer L, Tetzlaff JM, Akl EA, Brennan SE, Chou R, Glanville J, Grimshaw JM, Hróbjartsson A, Lalu MM, Li T, Loder EW, Mayo-Wilson E, McDonald S, McGuinness LA, Stewart LA, Thomas J, Tricco AC, Welch VA, Whiting P, Moher D. The PRISMA 2020 statement: an updated guideline for reporting systematic reviews. BMJ 2021;372:n71. doi: 10.1136/bmj.n71.

#### Corresponding author:

*Luca* Re: lucagiuseppe.re@ospedaleniguarda.it ASST GOM Niguarda, Padiglione 6, ala C, Piano 1° Piazza dell'Ospedal<u>e</u> Maggiore 3, 20162, Milan, Italy

- 38. Balshem H, Helfand M, Schünemann HJ, Oxman AD, Kunz R, Brozek J, Gunn EV, Falck-Ytter Y, Meerpohl J, Norris S, Guyatt GH. GRADE guidelines: 3. Rating the quality of evidence. J Clin Epidemiol 2011;64(4):401-6. doi: 10.1016/j.jclinepi.2010.07.015.
- Canares T, Parrish C, Santos C, Badawi A, Stewart A, Kleinman, K, Psoter K, McGuire J. (2021). Pediatric coping during venipuncture with virtual reality: Pilot randomized controlled trial. JMIR Pediatr Parent 2021;4(3):e26040. doi: 10.2196/26040.
- 40. Chan E, Hovenden M, Ramage E, Ling N, Pham JH, Rahim A, Lam C, Liu L, Foster S, Sambell R, Jeyachanthiran K, Crock C, Stock A, Hopper AM, Cohen S, Davidson A, Plummer K, Mills E, Craig SS, Deng G, Leong P. Virtual reality for pediatric needle procedural pain: two randomized clinical trials. J Pediatr 2019;209:160-7. 10.1016/j.jpeds.2019.02.034.
- 41. Schlechter AK, Whitaker W, Iyer S, Gabriele G, Wilkinson, M. Virtual reality distraction during pediatric intravenous line placement in the emergency department: A prospective randomized comparison study. Am J Emerg Med 2021;44:296-9. doi: 10.1016/j.ajem.2020.04.009.
- 42. Lee HN, Bae W, Park JW, Jung JY, Hwang S, Kim DK, Kwak YH. Virtual reality environment using a dome screen for procedural pain in young children during intravenous placement: A pilot randomized controlled trial. PloS One 2021;16(8):e0256489. doi: 10.1371/journal.pone.0256489.
- 43. Ferraz-Torres M, Martín-Rodríguez S, García-Vivar C, Soto-Ruiz N, Escalada-Hernández P. Passive or interactive virtual reality? The effectiveness for pain and anxiety reduction in pediatric patients. Virtual Reality 2022;26: 1307-16. 10.1007/s10055-022-00633-7.
- 44. Chen YJ, Cheng SF, Lee PC, Lai CH, Hou IC, Chen CW. Distraction using virtual reality for

Submission received: 30/06/2023 End of Peer Review process: 09/11/2023 Accepted: 09/11/2023

(cc) BY-NC-ND This work is licensed under

**DOI:** 10.54103/dn/20520

DISSERTATION NURSING®

Journal Homepage: https://riviste.uniml.it/index.php/dissertationnursing

(CC) BY-NC-ND

children during intravenous injections in an emergency department: A randomised trial. J Clin Nurs 2020;29(3-4), 503-10.

- 45. Dumoulin S, Bouchard S, Ellis J, Lavoie KL, Vézina 1 M-P, Charbonneau P, Tardif J, Hajjar A. A randomized controlled trial on the use of virtual reality for needle-related procedures in children and adolescents in the emergency department. Games Health J 2019;8(4), 285-93. doi: 10.1089/g4h.2018.0111.
- 46. Goldman RD, Behboudi A. (2021a). Virtual reality for intravenous placement in the emergency department—a randomized controlled trial. Eur J Pediatr 2021A;180(3), 725-731. doi: 10.1089/g4h.2018.0111.
- 47. Goldman RD, Behboudi A. Pilot randomized controlled trial of virtual reality vs. standard-ofcare during pediatric laceration repair. J Child Adolescent trauma 14(2), 295-298. doi: 10.1089/g4h.2018.0111.

Litwin SP, Nguyen C, Hundert A, Stuart S, Liu D, Maguire B, Matava C, Stinson J. Virtual reality to reduce procedural pain during IV insertion in the pediatric emergency department: a pilot randomized controlled trial. Clin J Pain 2021;37(2):94-101. doi: 10.1097/AJP.00000000000894.

- Osmanlliu E, Trottier ED,Bailey B , Maryse Lagacé , Certain M, Khadra C, Marisol Sanchez , Thériault C, Paquin D, Côtes-Turpin C, Le May S. Distraction in the emergency department using virtual reality for intravenous procedures in children to improve comfort (DEVINCI): a pilot pragmatic randomized controlled trial. Can J Emerg Med 2021;23(1):94-102. doi: 10.1007/s43678-020-00006-6.
- Hicks CL, von Baeyer CL, Spafford PA, van Korlaar I, & Goodenough B. The Faces Pain Scale–Revised: toward a common metric in pediatric pain measurement. Pain 2001;93(2):173-83. doi: 10.1016/S0304-3959(01)00314-1.

#### Corresponding author:

*Luca* Re: lucagiuseppe.re@ospedaleniguarda.it ASST GOM Niguarda, Padiglione 6, ala C, Piano 1° Piazza dell'Ospedale Maggiore 3, 20162, <u>Milan</u>, Italy

- Wong DL, Baker CM. Pain in children: comparison of assessment scales. Pediat Nurs 1988;14(1):9–17.
- 52. McMurtry CM, Noel M, Chambers CT, McGrath PJ. Children's fear during procedural pain: preliminary investigation of the Children's Fear Scale. Health Psychol 2011;30(6):780. doi: 10.1037/a0024817.
- 53. Venham LL, Gaulin-Kremer E. (1979). A self-report measure of situational anxiety for young children. Pediatr Dent 1979;1(2):91-6. PMID: 399677.
- 54. Luo D, Wan X, Liu J, Tong T. Optimally estimating the sample mean from the sample size, median, mid-range, and/or mid-quartile range. Stati Methods Med Res 2018;27(6):1785-805. doi: 10.1177/0962280216669183.
- 55. Wan X, Wang W, Liu J, Tong T. Estimating the sample mean and standard deviation from the sample size, median, range and/or interquartile range. BMC Med Res Methodol 2014;14(1):1-13. doi: 10.1186/1471-2288-14-135.
- 56. Koller D, Goldman RD. Distraction techniques for children undergoing procedures: a critical review of pediatric research. J Pediatr Nurs 2012;27(6):652-81. doi: 10.1016/j.pedn.2011.08.001.
- 57. Scheffler M, Koranyi S, Meissner W, Strauss B, Rosendahl J. Efficacy of non-pharmacological interventions for procedural pain relief in adults undergoing burn wound care: A systematic review and meta-analysis of randomized controlled trials. Burns 2018;44(7):1709-20. doi: 10.1016/j.burns.2017.11.019.
- 58. Ang SP, Montuori M, Trimba Y, Maldari N, Patel D, Chen . QC. Recent applications of virtual reality for the management of pain in burn and pediatric patients. Curr Pain Headache Rep 2021;25(1):1-8. doi: 10.1007/s11916-020-00917-0.

Submission received: 30/06/2023 End of Peer Review process: 09/11/2023 Accepted: 09/11/2023

Dissertation Nursing V.3, N.1 (01/2024)

(CC) BY-NC-ND This work is



Journal Homepage: https://riviste.unimi.it/index.php/dissertationnursing

(CC) BY-NC-ND

- McGrath PJ, Walco GA, Turk DC, Dworkin RH, Brown MT, Davidson K, Eccleston C, Finley GA, Goldschneider K, Haverkos L, Hertz SH, Ljungman G, Palermo T, Rappaport BA, Rhodes T, Schechter N, Scott J, Sethna N, Svensson OK, Stinson J, von Baeyer CL, Walker L, Weisman S, White RE, Zajicek A, Zeltzer L; PedIMMPACT. Core outcome domains and measures for pediatric acute and chronic/recurrent pain clinical trials: PedIMMPACT recommendations. J Pain 2008;9(9):771-83. doi: 10.1016/j.jpain.2008.04.007.
- 60. Manne SL, Jacobsen PB, Redd WH. Assessment of acute pediatric pain: do child self-report, parent ratings, and nurse ratings measure the same phenomenon?. Pain 1992;48(1):45-52. doi: 10.1016/0304-3959(92)90130-4.
- Simons LE, Sieberg CB, Carpino E, Logan D, Berde C. The Fear of Pain Questionnaire (FOPQ): assessment of pain-related fear among children and adolescents with chronic pain. J Pain 2011;12(6):677-86. doi: 10.1016/j.jpain.2010.12.008.
- 62. Taddio A, Ipp M, Thivakaran S, Jamal A, Parikh C, Smart S, Sovran J, Stephens D, Katz J. Survey of the prevalence of immunization non-compliance due to needle fears in children and adults. Vaccine 2012;30(32):4807-12. doi: 10.1016/j.vaccine.2012.05.011.
- 63.
- Won AS, Bailey J, Bailenson J, Tataru C, Yoon IA, Golianu B. Immersive Virtual Reality for Pediatric Pain. Children (Basel, Switzerland) 2017;4(7):52. doi: 10.3390/children4070052.
- 65.
- 66. Almeida A, Rebelo F, Noriega P, Vilar E. Virtual reality self-induced cybersickness: an exploratory study. In International conference on applied human factors and ergonomics 2017;26-33. Springer, Cham.
- 67.
- 68. LaViola Jr JJ. A discussion of cybersickness in virtual environments. ACM Sigchi Bull 2000;32(1):47-56. doi: 10.1145/333329.333344.

#### Corresponding author:

*Luca* Re: lucagiuseppe.re@ospedaleniguarda.it ASST GOM Niguarda, Padiglione 6, ala C, Piano 1° Piazza dell'Ospedal<u>e Maggiore 3, 20162, Milan, Italy</u>

- 69. Shafer DM, Carbonara CP, Korpi MF. Modern virtual reality technology: cybersickness, sense of presence, and gender. Media Psychol Rev 2017; 11(2):1.
- 70. <u>https://www.researchgate.net/profile/Daniel-Shafer-</u> <u>2/publication/322202078\_Modern\_Virtual\_Reali</u> <u>ty\_Technology\_Cybersickness\_Sense\_of\_Presen</u> <u>ce\_and\_Gender/links/5a5395c20f7e9bbc1056fb</u> <u>d7/Modern-Virtual-Reality-Technology-</u> <u>Cybersickness-Sense-of-Presence-and-</u> <u>Gender.pdf</u>
- 71. Gorini A, Riva G. Virtual reality in anxiety disorders: the past and the future. Expert Rev Neurother 2008;8(2):215-33. doi: 10.1586/14737175.8.2.215.



Submission received: 30/06/2023 End of Peer Review process: 09/11/2023 Accepted: 09/11/2023

(cc) BY-NC-ND This work is licensed under a Creative Commons

Journal Homepage: https://riviste.unimi.it/index.php/dissertationnursing


(CC) BY-NC-ND

# APPENDIX 1: Search strategy (e.g. MEDLINE)

#1 "Pain"[MeSH]	AND	#2 "Emergency Service, Hospital"[Mesh]	AND	#3 "Virtual Reality"[MeSH]	AND	#6 "Infant"[MeSH]	AND	#10"Randomized Controlled Trial" [Publication Type]
	-		-	OR	-	OR	-	OR
				#4 "Virtual Reality Exposure	-	#7 "Child" [MeSH]	-	#11"Randomized Controlled Trials as Topic"[Mesh]
				Therapy"[MeSH] OR	4	OR	4	к. с. <sup></sup> Ј
				#5 "Exergaming" [MeSH]	_	#8	_	
					_	"Adolescent" [MeSH]	_	
						OR	_	
OR						#9 "Minors" [MeSH]		
#12 Pain	AND	#15 "Hospital Emergency Services"	AND	#32 "Virtual Reality Immersion Therapy"	OR	#67 Child*	AND	#78 "randomizedcontrolled trial"
OR		OR		OR	-	OR		OR
#13 Suffering	-	#16 "Emergency Hospital Service"	-	#33 "Virtual Reality Therapy"	-	#68 Infant*	-	#79 "randomizedcontrolled study"
OR	-	OR	-	OR	-	OR	-	OR
#14 Ache	-	#17 "Emergency Hospital Services"	-	#34 "Virtual Reality Therapies"	-	#69 Newborn	-	#80 "randomisedcontrolled trial"
		OR	-	OR	-	OR		OR
		#18 "Hospital Service Emergency"	-	#35 "Educational Virtual Realities"		#70 Neonat*		#81 "randomisedcontrolled study"
		OR	-	OR	-	OR		OR
		#19 "Hospital Service Emergencies"		#36 "Educational Virtual Reality"		#71 Baby		#82 rct
		OR		OR		OR		
		#20 "Hospital Emergency Service"		#37 "Instructional Virtual Realities"		#72 Babies		
		OR		OR		OR		
		#21 "Emergency Units"		#38 "Instructional Virtual Reality"	]	#73 Adolescen*		
		OR		OR		OR		
		#22 "Emergency Unit"	_	#39 "User-Computer Interfaces"	_	#74 Youth*	_	
		OR	_	OR	_	OR		
		#23 "Accident and Emergency Department"		#40 "User Computer Interface"		#75 Teen*		
		OR	-	OR	_	OR	_	
		#24 "Emergency Ward"	-	#41 "User Computer Interfaces"	_	#76 Teenager*	_	
		OR	-	OR OR	-	OR	_	
		#25 "Emergency Wards"	-	#42 "Virtual Systems"	-	#77 Minor*	-	
		OR	-	OR	-	OR	-	
		#26 "Emergency Departments"	-	#43 "Virtual System"	-	#78 Pediatric*	-	
		OR		OR			-	
		#27 "Emergency Department"		#44 "Computer Simulations"				
		OR		OR				
		#28 "Emergency Room"		#45 "In silico Simulation"				
		OR		OR				
		#29 "Emergency Rooms"		#46 "Computerized Models"				
		OR	_	OR	_			
		#30 "Emergency Outpatient Unit"	_	#47 "Computerized Model"	_			
		OR #21 "Emorrow Outputiont Units"	_	OR #48 "Computer Models"	_			
		#31 "Emergency Outpatient Units"	_	OR	_			
				#49 "Computer Model"	_			
				OR OR	-			
				#50 "In silico Models"	-			
				OR	-			
				#51 "In silico Model"	-			
				OR	-			
				#52 "ComputationalModelling"				
				OR				
				#53 "ComputationalModeling"				
				OR				
				#54 "In silico Modeling"	_			
				OR	_			
				#55 "Video Game"				
Co	rresp	onding author:		(19)				
		lucagiuseppe.re@ospedalen	ionarda					bmission received: 30/06/2023
		OM Niguarda, Padiglione 6,		Diana 19 1 A			of Pee	er Review process: 09/11/2023
		ell'Ospedale Maggiore 3, 201			rsity Pre	ess		Accepted: 09/11/2023
Pia	.zza de	in Ospediale Maggiore 5, 201	.02, MI					
	Diss	ertation Nursing V	.3, N.1	(01/2024) (CC) BY-NC-N	D Th	is work is licensed unde	er a Crea	tive Commons

Journal Homepage: https://riviste.unimi.it/index.php/dissertationnursing

(CC) BY-NC-ND



Corresponding author:

Luca Re: lucagiuseppe.ret@ospecialenigeneenee ASST GOM Niguarda, Padiglione 6, ala C, Piano 1° ASST GOM Niguarda, Padiglione 6, ala C, Piano 1° Milano University Press

Submission received: 30/06/2023 End of Peer Review process: 09/11/2023 Accepted: 09/11/2023

Dissertation Nursing V.3, N.1 (01/2024)

Laca Re: lucagiuseppe.re@ospedaleniguarda.it

This work is licensed under a Creative Commons (CC) BY-NC-ND